

WorkFirst Oversight Legislative-Executive Taskforce

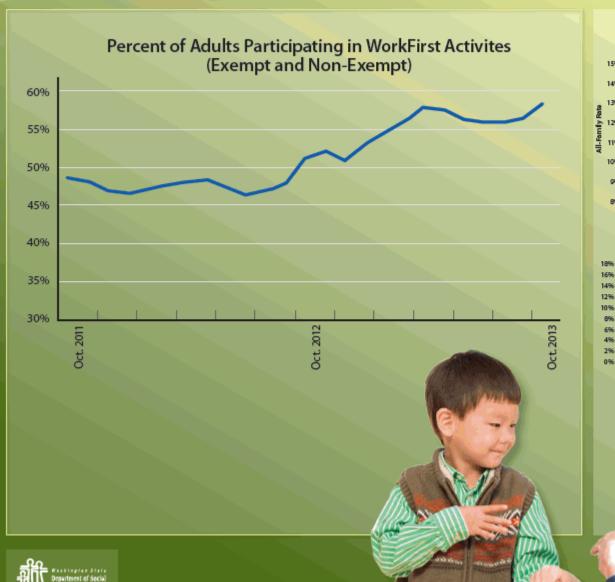
July 17, 2014 8:00 AM to 10:00 AM

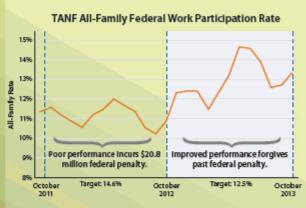
House – John L. O'Brien Building Hearing Room B

Time	Agenda Item	Presenter(s)
8:00	Welcome and Introductions	Representative Ruth Kagi, Taskforce Co-Chair
8:10	WorkFirst Program Performance	David Stillman, Assistant Secretary, Economic Services Administration (ESA)
8:25	Celebrating Success Client Video	
8:30	Taskforce Discussion	
8:40	WorkFirst Program Performance (continued)	Babs Roberts, Director, Community Services Division, ESA
9:00	Major Program Changes / WorkFirst Improvement Plan Updates • WorkFirst Orientation • Shortened Sanction • Home Visiting • Cost of Engagement Offset • Redesigned Comprehensive Evaluation • TANF PRISM	 Babs Roberts David Mancuso, Director, Research and Data Analysis Division
9:20	TANF Budget Update / Spending Plan Review	Sue Breen, Director, ESA Finance Division
9:30	Taskforce Discussion / Wrap Up	
9:50	Public Comment	
10:00	Adjourn	



Engagement





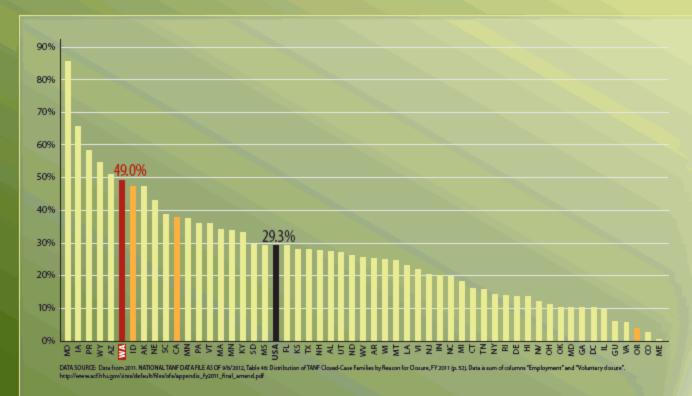






Goal

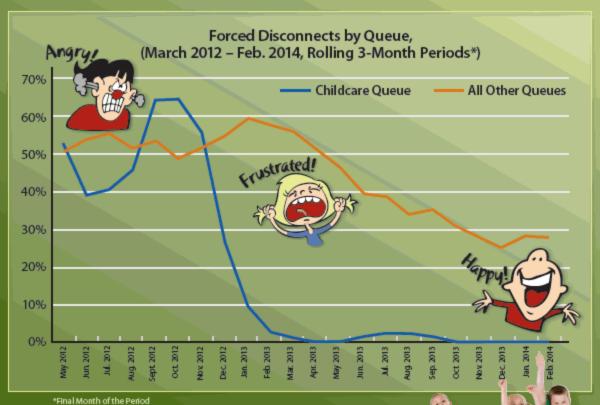
Washington has the 6th best performance when ranked nationally for moving people off TANF due to employment or client request.





Customer Service

Client Access to the Customer Service Contact Center







Action Steps

- 1. Return focus to work and rally the team
- 2. Plan and conduct six Value Stream Mapping workshops, between December 2013 and July 2014, to identify opportunities for improvement in these areas:
 - Job Search Churn
 - Increasing Successful Outcomes for Educational Activities
 - Post Comprehensive Evaluation Engagement (Barrier Removal to Work)
 - Transition Gaps
 - Verifying and Documenting Actual Hours
 - Federal Reporting Process
- 3. New client Comprehensive Evaluation
- True performance-based partner contracts (ESD & SBCTC)
- New work focused orientation
- 6. New sanction policy for non-participants
- 7. New housing support pathway, focused on rapid re-housing
- 8. Limited English Proficiency Population program expanded*
- 9. Expanded community work experience programs
- 10. TANF PRISM
- 11. Two-parent participation initiatives*
- 12. Infant-exception ACES-oriented education programs
- 13. 15% cost of engagement offset
- 14. Employment pipeline



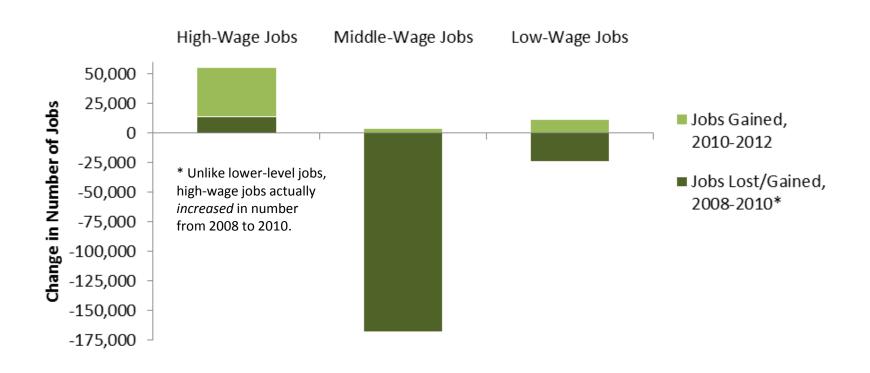




Taskforce Discussion

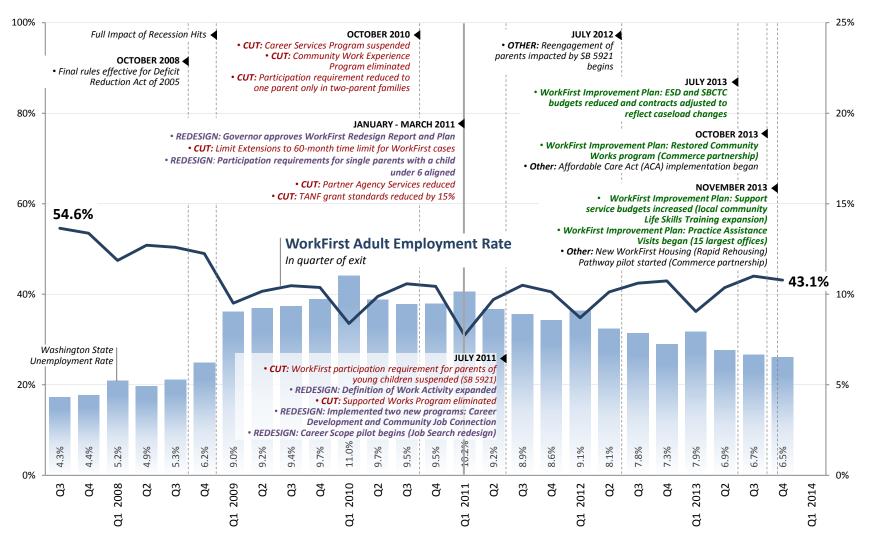
10 Minutes

Job Polarization in Washington, 2008-2012



Employment rate of WorkFirst recipients in quarter of exit over time

— CALENDAR YEAR —

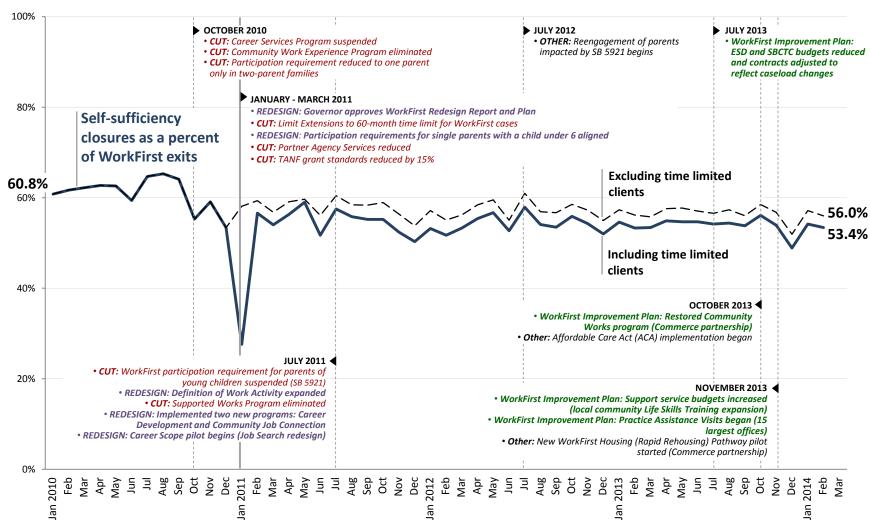


NOTES: The WorkFirst Adult Employment Rate is calculated by dividing the number of WorkFirst adults with wages reported to the Unemployment Insurance system in the same quarter as TANF exit by the total number of individuals exiting TANF in that quarter. Quarterly unemployment rates are three-month averages (not seasonally adjusted).

DATA SOURCE: Employment Security Department wage data analyzed by OFM Forecasting Division. Unemployment rates are from Employment Security Local Area Unemployment Statistics (LAUS), not seasonally adjusted.

Percent of WorkFirst cases closed for self-sufficiency

— CALENDAR YEAR —

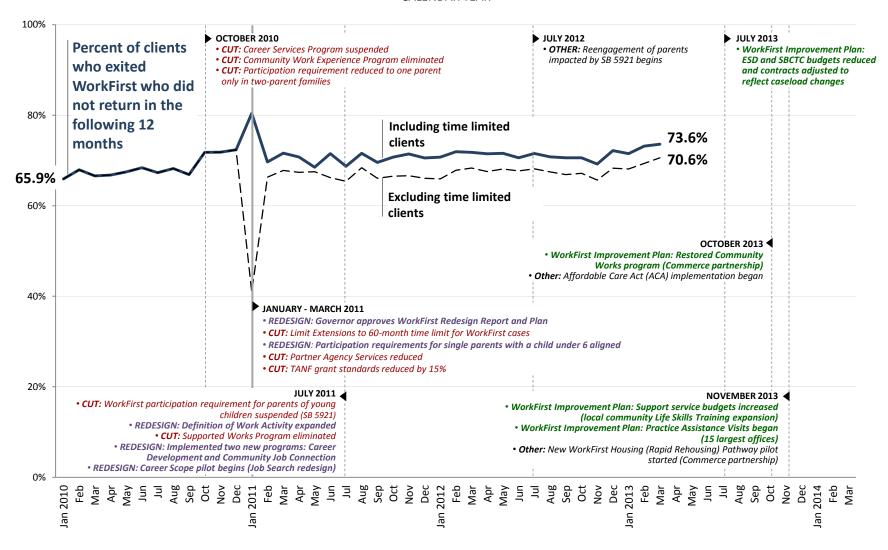


NOTES: This measure shows the percent of WorkFirst closures in which the family exited for "self-sufficiency" reasons. These are clients who received a grant in the month reported and did not receive a grant in any one of the following 3 months. Self-Sufficiency is defined as cases that closed due to Child Support More than Grant (324), Excess Net Income (331), Exceeds Earned Income Limit (334), Change in Child Support Payment (507), and AU Requests Closure (557).

SOURCE: DSHS E-MAPS Performance Reports.

WorkFirst adults who exit and remain off TANF for 12 months

— CALENDAR YEAR —



NOTES: This measure is calculated as the number of WorkFirst parents who exited and whose family members did not receive TANF cash assistance during the following 12 months, divided by the number of WorkFirst parents who exited.

SOURCE: DSHS E-MAPS Performance Reports.



WorkFirst Improvement Plan Updates

- WorkFirst Orientation (June 2014)
- Shortened Sanction (November 2014)
- Home Visiting Partnership (January 2015)
- Cost of Engagement Offset (April 2015)
- New Comprehensive Evaluation (July 2014)
- TANF PRISM (September 2014)



Spending Plan

Dollars in thousands	Spending Plan SFY14	Projected SFY14 Balance	Spending Plan SFY15		
Assistance to Clients (3ESSB 5034, §207(1)(b))	\$194,674	\$2,367	\$179,781		
Includes TANF grants and Diversion Assistance					
WorkFirst Services (3ESSB 5034, §207(1)(c))	\$84,006	\$4,078	\$87,887		
Includes State Tribal MOE, DSHS and Partner E&T contracts,, Home Visiting					
Child Care (3ESSB 5034, §207(1)(d))	\$160,012	\$295	\$192,073		
Includes ESA funds toward child care subsidy, Early Achievers and CC CBA / Health Care					
Administration (3ESSB 5034, § 207(1)(a))	\$77,522	\$(11,983)	\$90,934		
Includes ESA Staffing cost allocated to TANF					
Other	\$147,002	\$0	\$150,357		
Includes federal Tribal TANF, DEL CC Subsidy, DSHS overhead and Children's Administration					
Total	\$663,216	\$(5,243)	\$701,032		

Taskforce Discussion / Wrap Up

20 Minutes

Public Comment

10 Minutes



Thank You!