JTC EFFICIENCIES IN THE DELIVERY OF TRANSPORTATION FUNDING & SERVICES TO LOCAL GOVERNMENT

State Grant and Loan Programs That Can Fund Transportation Projects

AGENCIES AND PROGRAMS INCLUDED IN STUDY

WASHINGTON STATE DEPARTMENT OF TRANSPORTATION (WSDOT)

Highways and Local Programs Division

- Pedestrian and Bicycle Safety Program
- Safe Routes to School Program
- Surface Transportation Program Transportation Enhancement Program
- Highway Safety Improvement Program
- Scenic Byways Program
- Bridge Program
- Emergency Relief Program
- Passenger-Only Ferry Grant Program
- Surface Transportation Program—Regional Program
- Congestion Mitigation and Air Quality Program

COUNTY ROAD ADMINISTRATION BOARD (CRAB)

- Rural Arterial Program
- County Arterial Preservation Program
- County Ferry Capital Improvement Program

TRANSPORTATION IMPROVEMENT BOARD (TIB)

- Urban Corridor Program
- Urban Arterial Program
- Small City Arterial Program
- Small City Preservation Program
- City Hardship Assistance Program
- Sidewalk Program

FREIGHT MOBILITY STRATEGIC INVESTMENT BOARD (FMSIB)

Freight Mobility Strategic Investment Program

AGENCIES AND PROGRAMS NOT INCLUDED IN STUDY

WASHINGTON STATE DEPT. OF TRANSPORTATION (WSDOT)

Public Transportation Division

- Regional Mobility Grant Program
- Consolidated Grant Program
- Rural Mobility Grants
- Para Transit/Special Needs Grants
- Vanpool Investment Program

Freight Rail Division

- Railroad Assistance Program
- Railroad Investment Bank

Aviation Division

Local Airport Aid Program

DEPARTMENT OF COMMERCE

Local Government Division

- CDBG General Purpose Grant
- CDBG Housing Enhancement Grant
- CDBG Planning-only Grant

Community Economic Revitalization Board (A program under the Local Government Division)

- Committed Private Partner Program
- Prospective Development Construction Program
- Export Assistance Program

Public Works Board (A unit of the Local Government Division)

- Construction Program
- Pre-Construction Program
- Planning Program
- Emergency Program
- Urban Vitality Grant Program

MILITARY DEPARTMENT

Emergency Management Division

Disaster Public Assistance Program

JTC Efficiencies in the Delivery of Transportation Funding & Services to Local Government **AGENCY OVERVIEW - REVIEW DRAFT 1.0 8/2/10**

	Mission/Intent	Oversight Responsibilities	Technical Assistance	Funding Programs and Object	ives					
Founded in 1965	CRAB's mission is to preserve and enhance the transportation	 Sets Standards of Good Practice, establishes county 	CRAB has developed and provides counties with a road	County Arterial Preservation Program	Helps counties preserve existing paved arterial road networks and is a distribution of the Motor Vehicle Fuel Tax					
Who does it serve?	infrastructure of Washington Counties by providing standards of	reporting requirements, issues annual Certificates of	management software system, and engineering	Rural Arterial Program	Funds road and bridge reconstruction					
Cities/Towns Counties Port Districts Transportation Benefit Districts Tribes State Agencies Transit Other	good practice, fair administration of funding programs, visionary leadership, and integrated, progressive, and professional technical services	Good Practice to counties in compliance, allowing them to receive state gas tax disbursements Reports annually to WSDOT and the Legislature on the status of each county's road administration and makes recommendations for improvement	design software system, and training and support in use of these tools to support county compliance with Standards of Good Practice	County Ferry Capital Improvement Program	Offers financial assistance for major capital improvements to county operated ferry systems					
reight Mobility Strategic	Investment Board Mission/Intent	Advocacy and Convening	Technical Assistance	Funding Program and Objective	ves					
Founded in 1998	FMSIB was created by the	Advocates for freight projects		Freight Mobility Strategic	Works with the state and local communities to identify and develop					

Who does it serve?

Legislature to identify and

recommend investments that

improve and mitigate freight

movement on strategic state

corridors, grow jobs and the

economy, and bolster Washington

as a leader in international trade.

Cities/Towns **Counties**

Port Districts Transportation Benefit Districts

State Agencies

Transit

Tribes

Other (Freight movers)

- Advocates for freight projects at the federal and state level
- Facilitates individual and group conversations to help develop partnerships and broker agreements and leverage additional money to fund projects

Freight Mobility Strategic **Investment Program**

Works with the state and local communities to identify and develop freight corridor projects

JTC Efficiencies in the Delivery of Transportation Funding & Services to Local Government AGENCY OVERVIEW – REVIEW DRAFT 1.0 8/2/10

Transportation Improvement	ent Board Mission/Intent	Oversight Responsibilities	Technical Assistance	Funding Programs and Object	tives
Founded in 1988	TIB funds high priority transportation projects in communities throughout the state		 Conducts annual workshops to provide information on its 	Urban Corridor Program	Funds road construction projects to address congestion caused by economic development or rapid growth
Who does it serve?	to enhance the movement of people and goods and improve services.		grant programsProvides semi-annual training	Urban Arterial Program	Funds road construction projects for preservation and modernization of the street system
Cities/Towns Counties			workshops on project reporting requirements and project management	Small City Arterial Program	Funds projects in small cities and towns that expand or improve the arterial road network
Port Districts Transportation Benefit Districts			practicesWorks with applicants and	Small City Preservation Program	Funds rehabilitation and maintenance of the roadway system in small cities or towns
Tribes State Agencies Transit			recipients on an ongoing basis to help agencies develop strong applications and ensure successful	City Hardship Assistance Program	Provides state funding to offset extraordinary road maintenance costs associated with the transfer of responsibility of state highways to cities
Other			 project delivery Maintains an inventory of pavement conditions by street segment in small cities TIB engineers participate in the value engineering study process for projects that require it 	Sidewalk Program	Funds the construction, retrofitting, or replacement of sidewalks to promote pedestrian safety and mobility

	Mission/Intent	Oversight Responsibilities	Technical Assistance		ding Programs and Object ederal Pass-Thru Funding;	tives ; 2= Program Management Federal Funding; 3=State Grant Managem
Founded in 1905	Highways and Local Programs (H&LP) assists in the successful delivery of transportation projects	 Submits the Statewide Transportation Improvement Program to the FHWA and 	 Provides substantial technical assistance to local governments, ranging from 	1.	Federal Pass-Through Funding Programs	Surface Transportation Program Transportation Enhancement Program Congestion Mitigation (Air Quality Program
Who does it serve? Cities/Towns	by providing educational, technical, and financial support to cities,	FTA.Functions as a Certified	planning and design assistance to helping local agencies comply with the	2.	Bridge Program	Congestion Mitigation/Air Quality Program Enhances travel safety through replacement and rehabilitation of bridges owned by cities and counties
ounties ort Districts	counties, and other transportation partners such as tribal governments, ports, and transit	Agency (CA) and monitors local agency CA status, Supports an asset	regulations and requirements associated with federal		Highway Safety Improvement Program	Funds projects that strive to reduce highway fatalities and disabling injuries
ransportation Benefit istricts ribes	agencies. H&LP serves as the steward of the FHWA funding that goes to public agencies throughout the state by administering and managing federal funds from project development through construction administration.	management program, management of the freight	funds.The goal of the LocalTechnical Assistance	3.	Pedestrian & Bicycle Safety Program	Funds safety improvements to reduce the number of fatal and injury collisions involving pedestrians and bicycles
State Agencies Transit Other (Schools)		 mobility capital program, and ensures local compliance per federal regulations. Statutory requirements identify H&LP in an oversight role for the design standards for city and county roads. 	Program (LTAP) is to enhance the technical and management skills of local agencies so that they can use resources more efficiently and effectively.		Safe Routes to School Program	Provides children a safe, healthy alternative to riding the bus or being driven to school by funding projects to improve the walking and biking routes near primary and middle schools

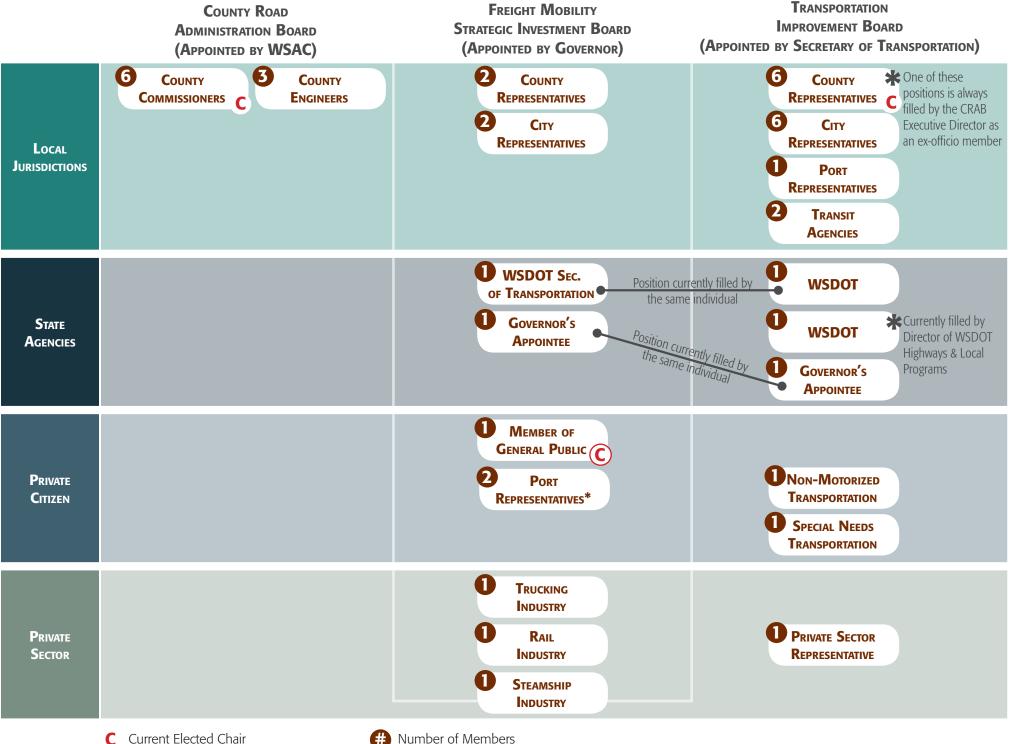
JTC Efficiencies in the Delivery of Transportation Funding & Services to Local Government FUNDING PROGRAM OVERVIEW – REVIEW DRAFT 1.0 7/30/10

	Type of Funds				Capital Budget Who is eligible?						What projects are eligible?										What costs are eligible?					
	Grant or Loan	Туре	Match	Cycle	Approval Authority	2009-11	Cities/ Towns	Counties	Port Districts	Transp. Benefit Dist.	Tribes	State Agencies	Transit	Other	Local Roads	State Highways	Bridges	Railroads	Grade Crossings	Airports	Bicycle Facilities	Sidewalks & Crossings	Other	Design	Right of Way	Construction
County Road Administration	Board						1																			
County Arterial Preservation	Grant	Formula Allocation	None	Monthly Distribution	N/A	\$31.4 M		\checkmark							✓									✓		✓
Rural Arterial	Grant	Competitive	10%	Biennial	CRAB	\$73.0 M		✓							✓	\checkmark	\checkmark							✓	✓	✓
County Ferry Capital Improvement	Grant	Competitive	Varies	4 years	CRAB & Legislature	\$1.0 M		✓															✓	✓	✓	✓
Freight Mobility Strategic In	vestmer	nt Board																								
Freight Mobility Strategic Investment	Grant	Competitive	35%	Biennial	Legislature	\$55.0 M	√	✓	✓			✓		✓	✓	✓	✓	✓	✓	✓			✓	✓	✓	✓
Transportation Improvement	t Board																									
Urban Arterial	Grant	Competitive	10-20%	Annual	TIB		✓	✓							✓			✓	✓		✓	✓	✓	✓	✓	✓
Small City Arterial	Grant	Competitive	None	Annual	TIB	\$123.9 M*	✓								✓						\checkmark	\checkmark	✓	✓	\checkmark	✓
Sidewalk	Grant	Competitive	None	Annual	TIB		✓	\checkmark														✓				\checkmark
Urban Corridor	Grant	Competitive	10-20%	Annual	TIB	\$81.6 M	✓	✓		✓					✓							✓		✓	✓	\checkmark
Small City Preservation	Grant	Non- Competitive	None	Annual	TIB	\$3.9 M**	✓								✓							✓				✓
City Hardship Assistance	Grant	Non- Competitive	None	As needed	TIB	φυ. <i>9</i> IVI	✓								✓											
WSDOT Highways and Local	l Progran	ns Division (1=	=Federal Pa	ss-Thru Fundi	ng; 2= Program	Management	Federal	Fundin	g; 3=S	tate Gra	nt Mar	nagemer	nt)													
1. Federal Pass-Through Funding	Grant	Formula Allocation	None	Annual	MPO, RTPO, county	\$294.8 M	✓	✓	✓		✓	✓	✓	✓	✓	\checkmark					✓	✓	✓	✓	✓	✓
2. Federal Highway Bridge Program	Grant	Invitation	20%	At WSDOT discretion	WSDOT H&LP	\$105.0 M	✓	\checkmark									✓							✓	✓	✓
2. Federal Safety Improvement Program	Grant	Invitation	None	Annual	WSDOT H&LP	\$26.0 M	✓	✓							✓	✓	✓	✓	✓		✓	✓	✓	✓	✓	✓
3. Pedestrian & Bicycle Safety	Grant	Invitation	None	Biennial	Legislature	\$31.1 M***	✓	✓			✓			1	✓						✓	✓	✓	✓	✓	✓
3. Safe Routes to School	Grant	Competitive	None	Biennial	Legislature	70212 111	✓	✓			✓			✓	✓	✓					✓	✓	✓	✓	✓	✓

^{*} Amount is Urban Arterial Trust Account total

^{**} Amount is Small City Sidewalk & Pavement Account total

^{***}Program funding budgeted as a group based on available data.



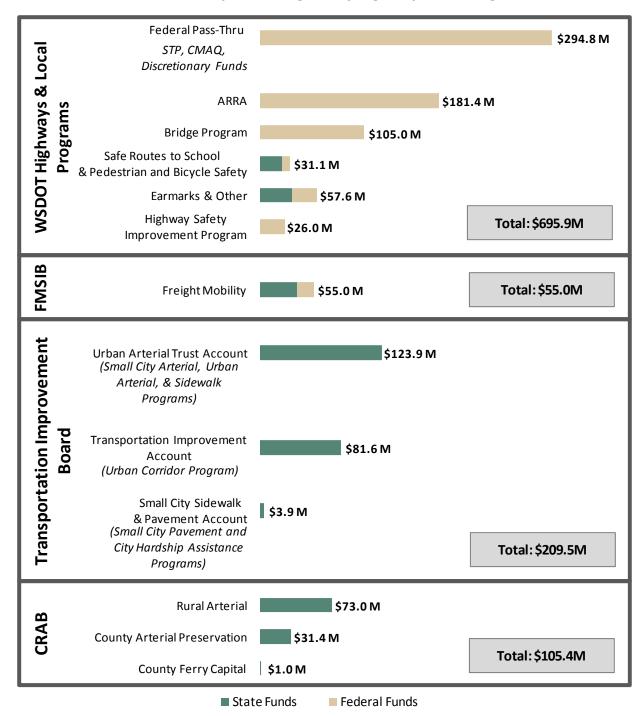
Position Automatically Assigned as Chair

Number of Members

^{*} By statute, FMSIB's Port representatives are considered to be private sector representatives.

JTC EFFICIENCIES IN THE DELIVERY OF TRANSPORTATION FUNDING & SERVICES TO LOCAL GOVERNMENT

2009-11 Capital Budgets by Agency and Program

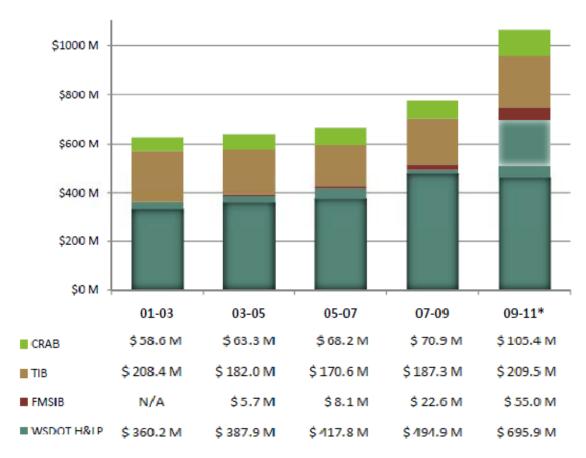


Notes:

- State Capital Budget Numbers per 2010 Transportation Supplemental Budget; WSDOT and FMSIB dollar amounts provided by WSDOT.
- 2. Federal Dollars based on WSDOT expenditure projections

JTC EFFICIENCIES IN THE DELIVERY OF TRANSPORTATION FUNDING & SERVICES TO LOCAL GOVERNMENT

Summary of Agency Capital Expenditures (2001-2011)



Notes:

- 1. White shading in WSDOT H&LP represents one time Federal expenditures (estimated for 2009-11) on American Recovery and Reinvestment Act (ARRA) projects
- 2. Black shading in WSDOT H&LP represents Federal expenditures (estimated for 2009-11) for all federal programs except ARRA
- 3. Non-shaded colors represent state funding
- 4. 2009-11 Dollars are based on agency biennial capital budgets (CRAB and TIB per 2010 Transportation Supplemental Budget, WSDOT H&LP and FMSIB provided by WSDOT)
- 5. Biennia 2001-03 through 2007-09 show actual expenditures as provided by the agencies (FMSIB expenditures provided by WSDOT).

JTC EFFICIENCIES STUDY

