

PHASED BI-STATE CRC PROJECT DRAFT C-TRAN/TRIMET AGREEMENT AND FINANCE PLAN

C-TRAN SPECIAL BOARD MEETING September 26, 2013



PHASED BI-STATE CRC AGREEMENTS

AGENCY

- OTC WSTC
- ODOT WSDOT
- ODOT TriMet
- C-TRAN TriMet
- C-TRAN City of Vancouver
- City of Vancouver TriMet
- ODOT, WSDOT, C-TRAN, TriMet, City of Vancouver, City of Portland

Source: CRC Project, September 2013



SEPT 2013 SPECIAL C-TRAN BOARD MEETING

AGREEMENT TYPE

- •Tolling Agreement
- Project Development and Operations
- Project Development and Funding
- Operations and Maintenance
- Project Development and Operations
- Asset Transfer
- Operations
- Project Development and Operations
- Continuing Control

PHASED BI-STATE CRC AGREEMENTS

<u>AGENCY</u>	AGREEMENT TYPE
OTC – WSTC	•Tolling Agreement
ODOT – WSDOT	• Project Development and Operations
ODOT – TriMet	 Project Development and Funding Operations and Maintenance
C-TRAN – TriMet	 Project Development and Operations Asset Transfer
C-TRAN – City of Vancouver	• Operations
City of Vancouver – TriMet	 Project Development and Operations
ODOT, WSDOT, C-TRAN, TriMet, City of Vancouver, City of Portland	 Continuing Control

Source: CRC Project, September 2013





C-TRAN/TRIMET Project Development; Operations & Maintenance Term Sheet

Service Levels, Fares, Payments – Sections 2-6

•Five-Year Plan

•Budget Adoption ✓ Service Hours ✓ Costs ✓ Fares ✓ Ridership

•Quarterly Payment

Reconciliation





C-TRAN/TRIMET Project Development; Operations & Maintenance Term Sheet (Continued)

District O&M Costs – Section 7

•Maintenance of Way

•Park & Ride Lots

•Stations

•Marketing/Community Outreach

•Betterments

•Utilities





C-TRAN/TRIMET Project Development; Operations & Maintenance Term Sheet (Continued) Mutual O&M Costs – Section 8 •General ✓ Administration Costs Excluded ✓ Legacy Costs Excluded ✓ Taxes ✓ Insurance ✓ Start-up •Vehicles •Track •Systems •Operations •Bridge Related •Capital Maintenance •State Line





C-TRAN/TRIMET Project Development; Operations & Maintenance Term Sheet (Continued)

FTA Compliance – Section 9

<u>Grant/Non-Fare Revenues – Section 10</u>

Right-of-Way-Section 11

Dispute Resolution – Section 12





FINANCE PLAN

Total C-TRAN Revenues	\$2,300,356	
Other		
Third Party	\$400,000	
C-TRAN Sales Tax Receipts from CRC @ 5/10th of 1%	\$390,178	
Commercial Lease Revenues	\$74,665	
Truncated Bus Savings	\$1,435,513	
Funding for C-TRAN Share	2019	
Total Revenues	\$5,696,880	
C-TRAN Share	\$2,300,356	
TriMet Share	\$1,117,772	
State of Good Repair Grant	\$0	
Farebox Revenues	\$2,278,752	
Revenues	2019	
Total Cost	\$5,696,880	
TriMet District Cost	\$272,361	
TriMet Shared Cost	\$1,683,933	
C-TRAN District Cost	\$848,295	
C-TRAN Shared Cost	\$2,892,290	
CRC LRT O&M Cost	2019	



C-TRAN (C) SEPT 2013 SPECIAL C-TRAN BOARD MEETING



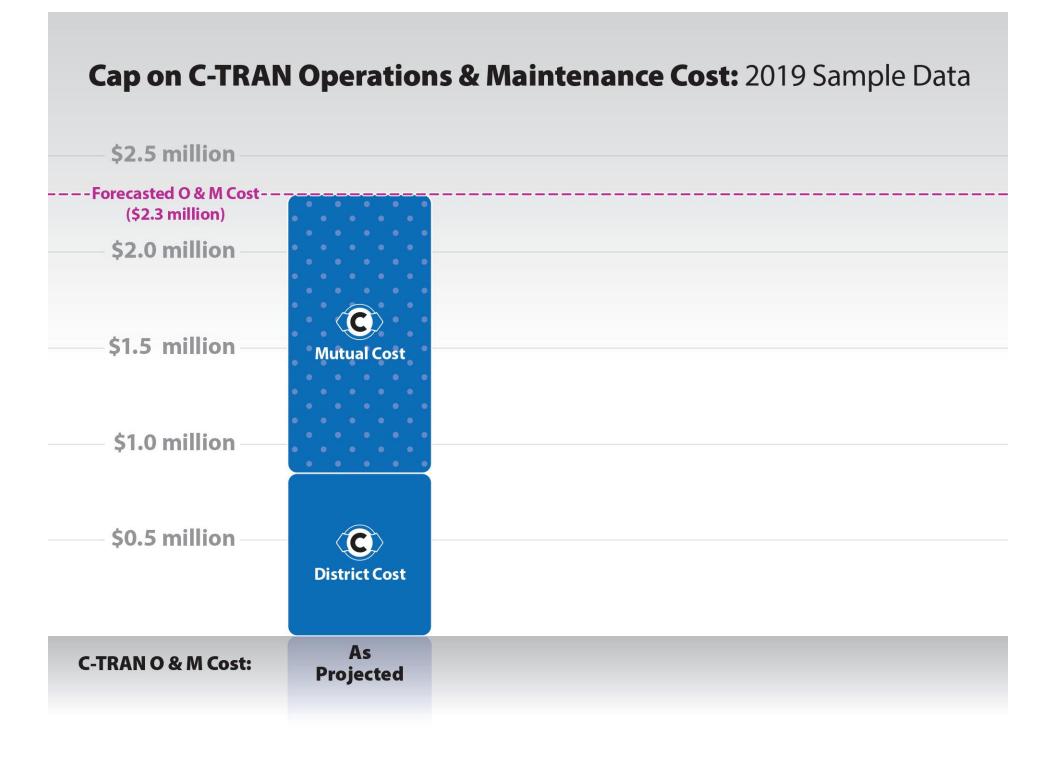
FINANCE PLAN

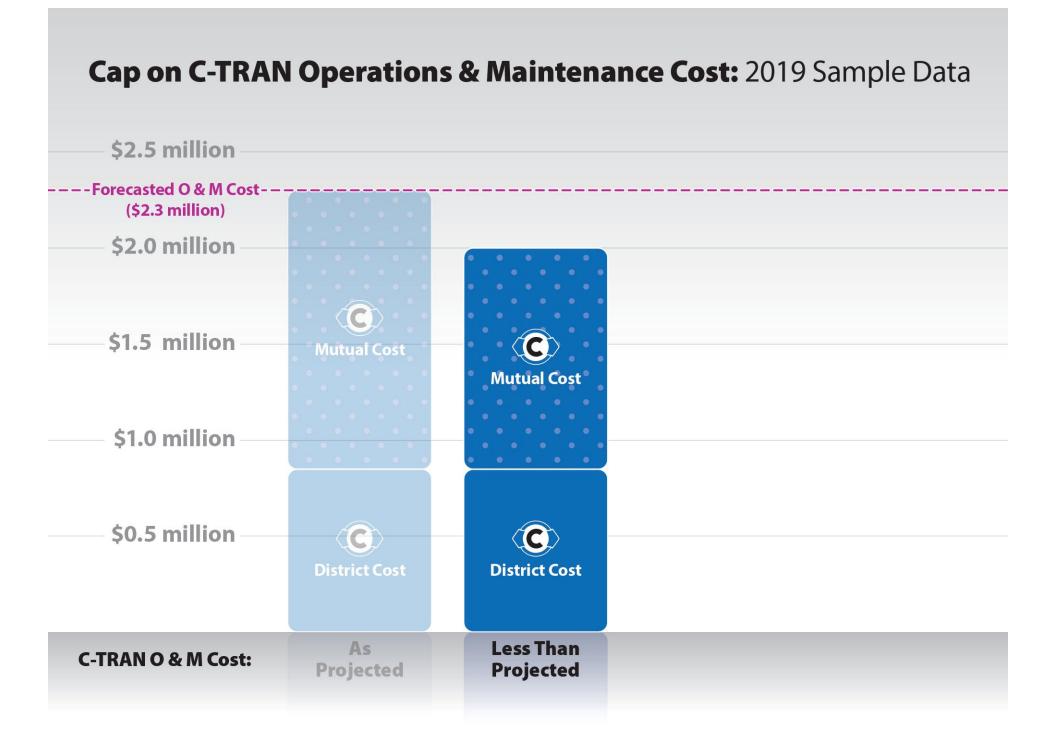
CRC LRT O&M Cost	2026	2027	2028
C-TRAN Shared Cost	\$4,983,693	\$5,384,724	\$5,818,025
C-TRAN District Cost	\$1,221,098	\$1,290,635	\$1,364,132
TriMet Shared Cost	\$2,901,578	\$3,135,064	\$3,387,338
TriMet District Cost	\$416,508	\$444,256	\$473,853
Total Cost	\$9,522,877	\$10,254,678	\$11,043,347
Revenues	2026	2027	2028
Farebox Revenues	\$4,285,295	\$4,922,246	\$5,521,674
State of Good Repair Grant	\$459,474	\$468,664	\$478,037
TriMet Share	\$1,572,132	\$1,595,603	\$1,653,451
C-TRAN Share	\$3,205,976	\$3,268,166	\$3,390,186
Total Revenues	\$9,522,877	\$10,254,678	\$11,043,347
Funding for C-TRAN Share	2026	2027	2028
Truncated Bus Savings	\$1,947,558	\$2,033,067	\$2,122,331
Commercial Lease Revenues	\$85,766	\$87,481	\$89,231
C-TRAN Sales Tax Receipts from CRC @ 5/10th of 1%	\$646,279	\$319,851	
Third Party	\$526,373	\$547,428	\$569,325
Other		\$280,339	\$609,299
Total C-TRAN Revenues	\$3,205,976	\$3,268,166	\$3,390,186

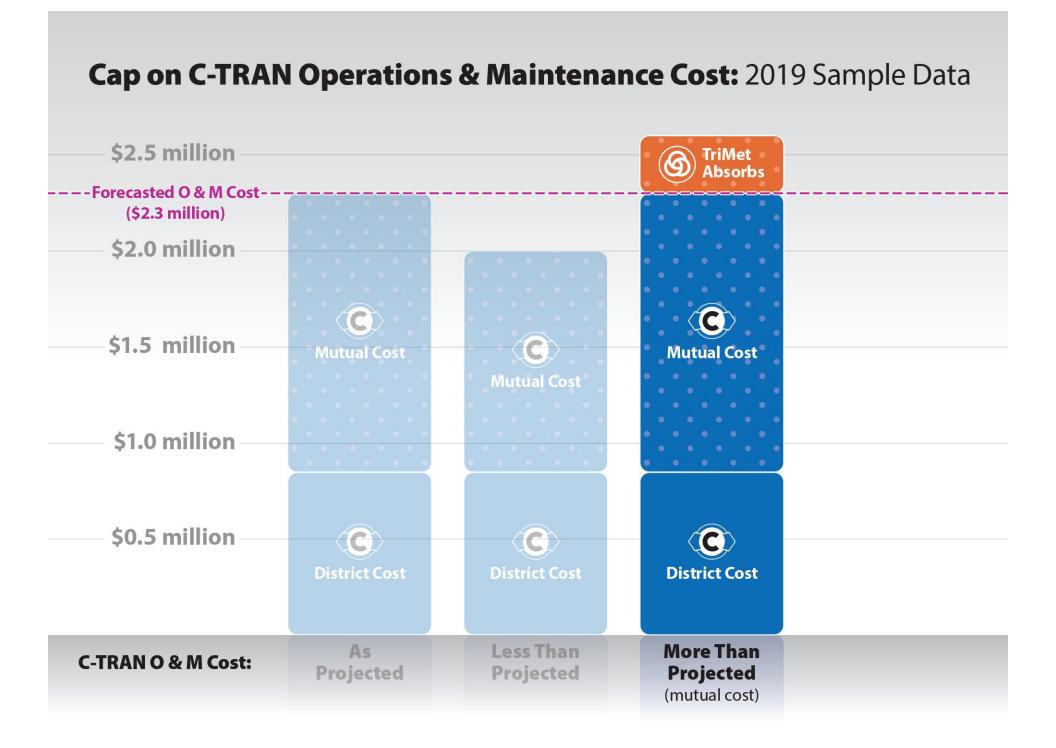


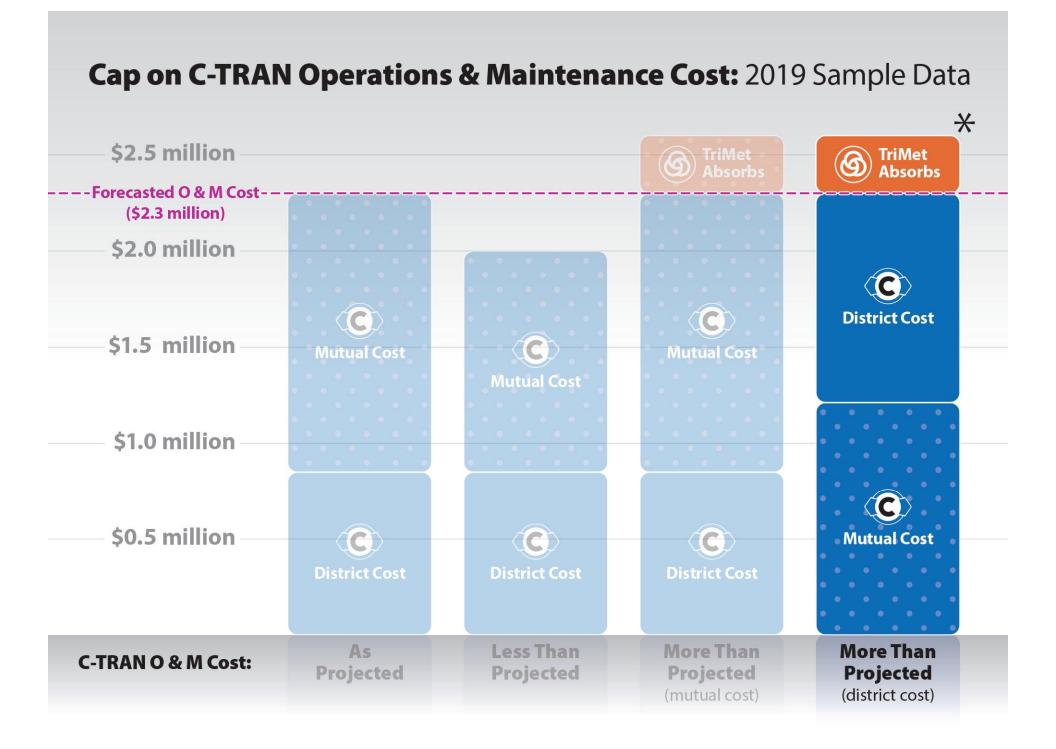
C-TRAN (C) SEPT 2013 SPECIAL C-TRAN BOARD MEETING

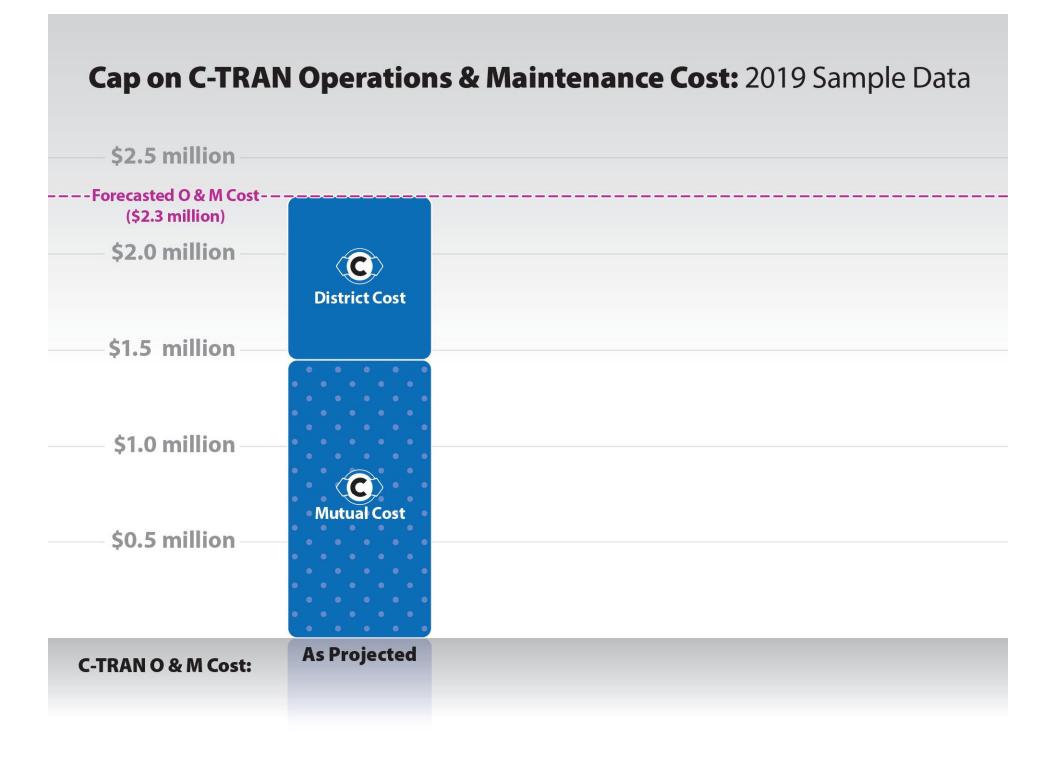


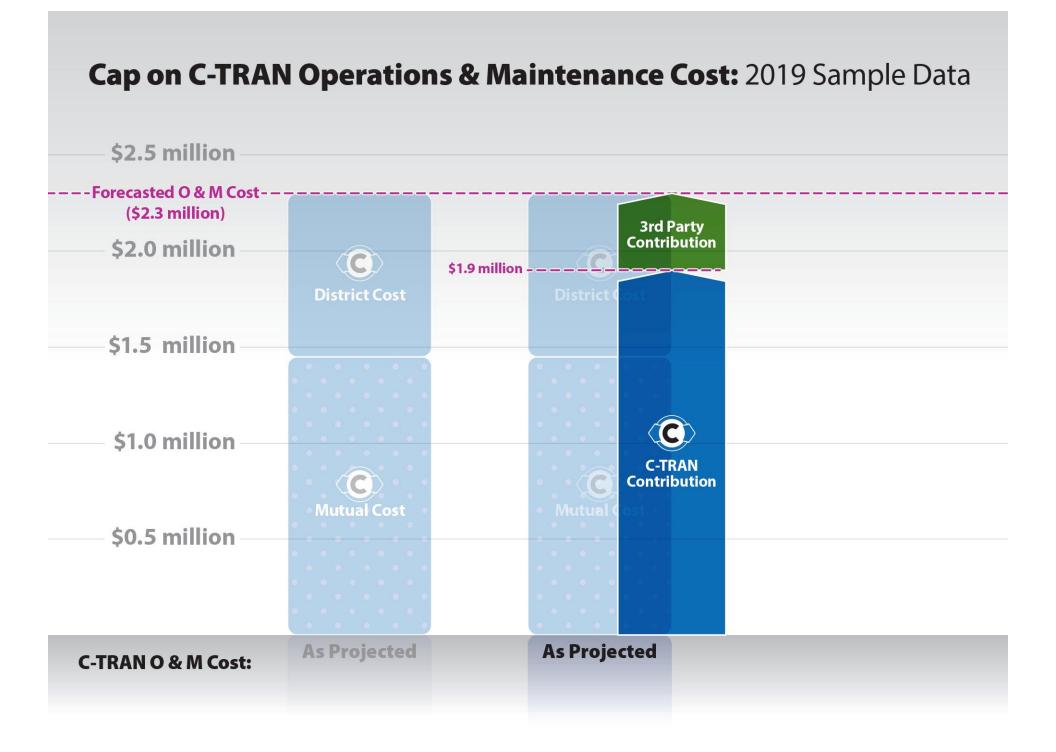












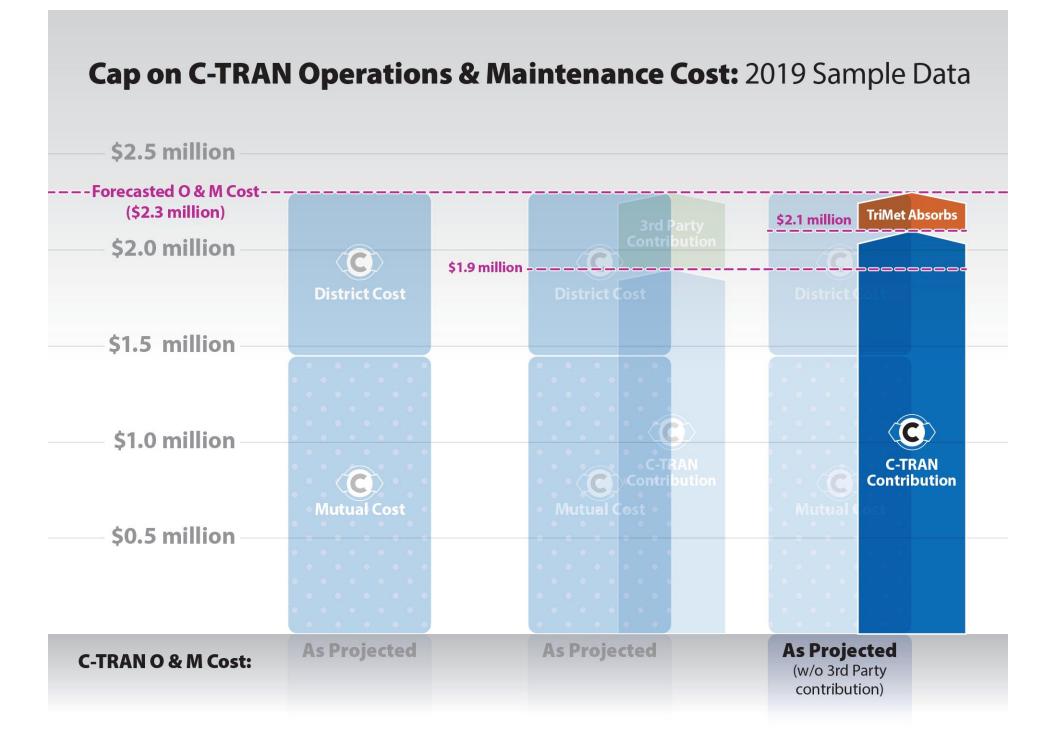


Exhibit B

Year	Maximum Contribution	Year	Maximum Contribution
2019 (5)	\$2,300,000	2030	\$3,021,000
2020	\$2,470,000	2031	\$3,149,000
2021	\$2,652,000	2032	\$3,283,000
2022	\$2,624,000	2033	\$3,422,000
2023	\$2,817,000	2034	\$3,567,000
2024	\$3,026,000	2035	\$3,719,000
2025	\$3,253,000	2036	\$3,877,000
2026	\$3,206,000	2037	\$4,041,000
2027	\$2,988,000	2038	\$4,213,000
2028	\$2,781,000	2039	\$4,392,000
2029	\$2,899,000	2040	\$4,579,000
		2041+	*

*Amount payable by C-TRAN shall be the amount payable by C-TRAN in the previous year multiplied by 1.04.