#### Update on State and Federal Accountability Systems for K-12 Education

Education Accountability System Oversight Committee November 17, 2014

Presented by: Gil Mendoza, Ed.D. Deputy Superintendent of K-12 Education Office of Superintendent of Public Instruction

> Ben Rarick Executive Director State Board of Education

# **Removal of ESEA Flexibility**

U.S. Secretary of Education Letter – April 24, 2014

- WA ESEA Flexibility ended with the close of the 2013-14 school year
- WA was unable to keep all of the ESEA Flexibility commitments, specifically that WA would put into place a teacher/principal evaluation system that included student growth as a significant factor to determine performance levels
- The State is required to return to meeting all NCLB requirements, starting with the 2014-15 school year

# **Removal of ESEA Flexibility**

- Districts with schools in a step of improvement are required to set-aside 20% of their Title I, Part A funds to fund public school choice (PSC) and/or supplemental educational services (SES) for eligible students.
- Districts in a step of improvement are required to set-aside 10% of their Title I, Part A allocation for professional development.
- Schools in a step of improvement are required to set-aside (reserve) 10% of their building Title I, Part A allocation for professional development.

# **Removal of ESEA Flexibility**

- Schools in improvement, corrective action, or restructuring were required to send letters to homes that inform parents of the AYP standing of the school 14 days\* before the opening of the 2014-15 school year.
- Districts identified in improvement or corrective action were required to notify parents per normal AYP rules.

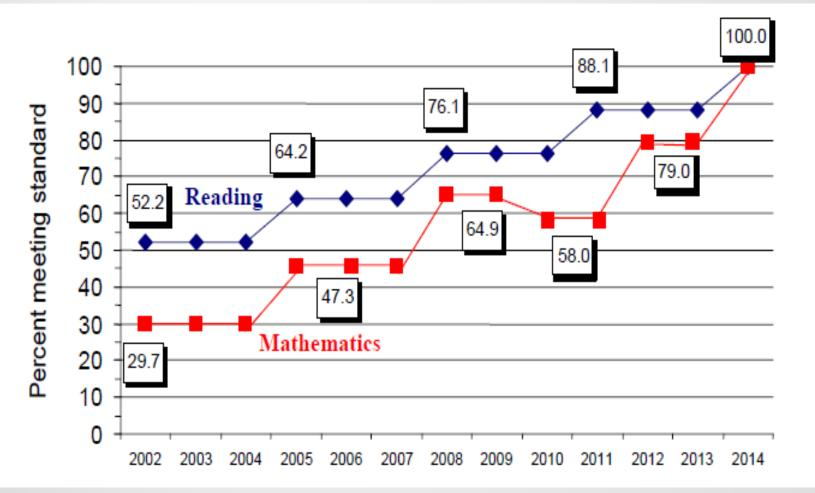
#### \* Waiver Requested of USDE

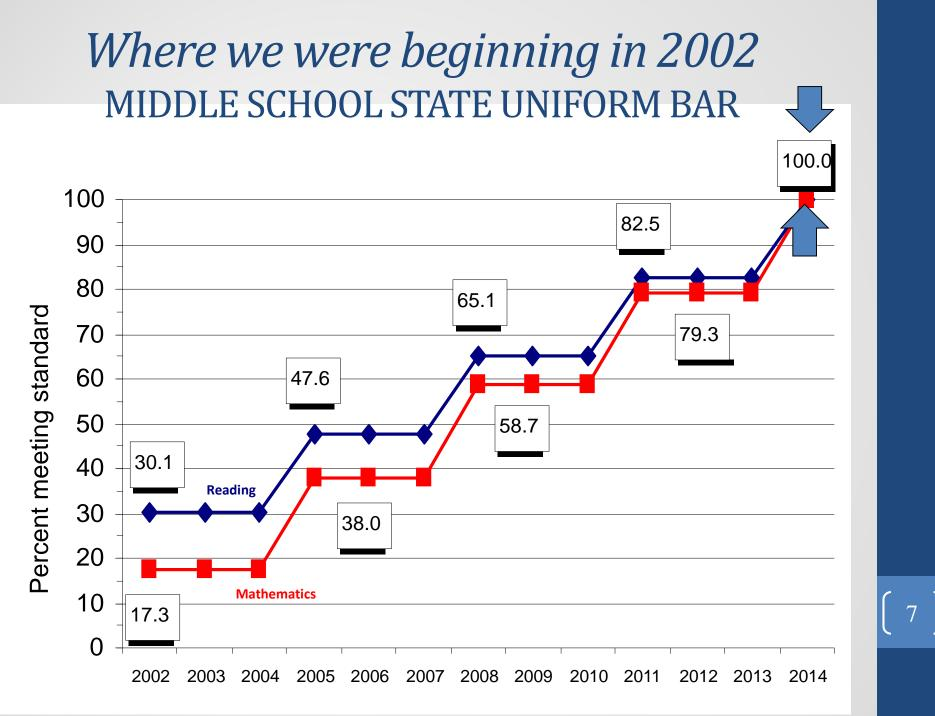
### **AYP Failure Notice Requirements**

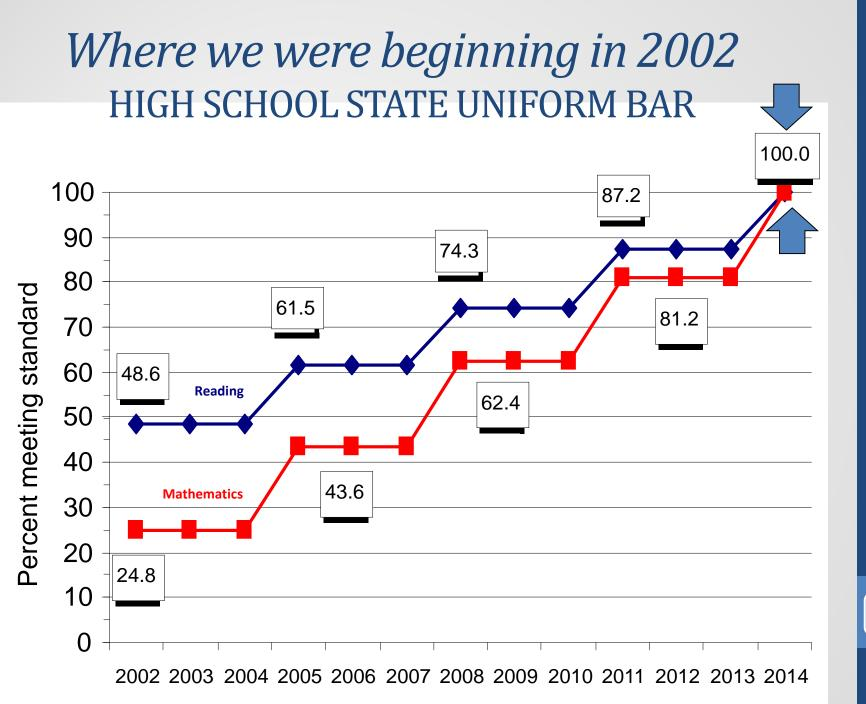
- State why the school failed AYP
- Indicate what the school is doing to address the problems of low performing students
- Indicate how parents can be involved in the development and implementation of the school improvement plan
- Provide public school choice information, even if no options exist within the district
- For steps 2–5, provide SES information\*
- Send letter 14 days before beginning of school year

\*not required in letter but must notify parents annually

#### Where we were beginning in 2002 ELEMENTARY SCHOOL STATE UNIFORM BAR







## Proposal to USDE - APPROVED

#### Approved as of May 2, 2014

- To determine AYP status
  - Use assessment and other indicator data from 2010-11 and 2013-14
  - SMARTER BALANCED field test Schools data from 2010-11 and 2012-13
- Spring, 2014, Priority schools (bottom 5% of Title I schools in reading and math) and Focus schools [bottom 10% of schools based on subgroup performance in Reading/Math (combined)].
  - Proficiency in Reading/Math (combined) for the 2010-11, 2011-12 and 2012-13 school years (using test results from spring 2011, 2012 and 2013 exams)
  - Provide funding and technical support to assist schools in fulfilling school improvement plans (Indistar).
  - **Continue** to serve previously identified Priority and Focus schools in 2014-15.

# **Proposal to USDE**

Evolution of S	chool Federal	Accountabil	ity and Impro	vement			
	2009-10	2010-11	2011-12	2012-13	2013-14	2014-15	
Accountability System	АҮР	АҮР	AMO	AMO	АҮР	АҮР	
a							
Sanctions/Set Asides Next Year	YES, next year	YES, next year	NO	NO	YES, next year	YES, next year	
School			P,F,E Stacked	P,F,E Stacked	P, F	P, F	
Improvement Lists	Steps 4 & 5	Steps 4 & 5	ranking	ranking	Steps 4 & 5	Steps 4 & 5	Hybrid
	Steps 4 & 5	Steps 4 & 5	P,F,E	P,F,E	P, F	P, F	٦
School	Based on 2010	Based on 2011	Based on 2011	Based on 2012	Based on 2013	Based on 2014	
	Named Oct 2010	Named Oct 2011	Named Spring 2012	Named Spring 2013	Name Spring 2014	Name Spring 2015	5
Improvement the	Served 2010-11	Served 2011-12	Served 2012-13	Served 2013-14	Serve 2014-15	Serve 2015-16	Hybrid
following year					Steps 4 & 5	Steps 4 & 5	- Hybrid
following year					Base on 2014	Base on 2015	
					Name Oct 2014	Name Oct 2015	
					Serve 2014-15	Serve 2015-16	

### Index Website

	Washington State Bo	ard of Educ	ation - Achiev	ement Index			Index Help Printing Help		
me	Use the ESD or District dropdowns to filter the available schools. Select a School or enter a School Code below.								
nievement Index	2012-2013 V Select an ESD								
System Health	School Details Name:		1				PERFORMANCE RATING RANGE LEVEL From To		
ool Code Lookup	Code:						HIGHEST 7.85 10.00		
oric Index Data )	Type: Public Category: High School						6.81 <7.85		
ex FAQ	District:						5.86 <6.81		
	ESD: Educational S	Service Distri	ct 113				4.84 <5.86 3.77 <4.84		
				LOWEST 1.00 <3.77					
	Achievement Index	Awards and	Designations						
			Proficie			Proficiency			
		Reading		riting Science	Average	Average			
	All Students Targeted Subgroups	10.00 8.75		.0.00 8.00 8.50 7.25	9.25 7.88	8.56			
			7.00						
		Dee	Growt	Crowth Average					
	All Students	Reading Math   6.00 5.00			Average 5.50	Growth Average	https://eds.ospi.k12.wa.us/W		
	Targeted Subgroups			3.75	5.13	5.31			
		Career and College Readiness							
		Graduation Rate	Industry Certification	11th Grade Assessments	Average	Overall Average			
	All Students	9.00	~ 1		9.00	0.50			
	Targeted Subgroups	8.00	To be	phased-in	8.00	8.50			
		2013 INDEX RATING				7.46			
	Printable Index Data Report								

#### Washington State Board of Education

# Disaggregated Subgroup Performance

🔿 🩋 https://ed	ds.ospi. <b>k12.wa.us</b> /WAI/IndexReport	/drc 🔎 🕇	- A & C	SBE Ho	me		<i>e</i> Achievement 1	index	×	û ☆
Office of Superintende Of Public Instruction	washington stat	é	DS							
ome	Washington State Board of Ed   Use the ESD or District dropdowns   2012-2013 V   Select an ESD	Index Help Printing Help								
d. System Health shool Code Lookup storic Index Data dex FAQ	School Details Name: Code: Type: Public Category: High School District: ESD: Educational Service Di	istrict 113		PERFORMANCE RATING RANGE   LEVEL From To   HIGHEST 7.85 10.00   LOVEST 5.86 <6.81   LOVEST 3.77 <4.84   1.00 <8.77						
	Achievement Index Awards a	and Desigr	nations	Performa	nce Details	5				
		Proficiency				Growth		Career and College Readiness		
		Rating based on Percent Proficient		Rating based on Median Growth Percentiles		Graduation Dual Credit/ Industry 11th Grade				
		Reading	Math	Writing	Science	Reading	Math	Rate	Certification Assessments	
	All Students	9.00	9.00	9.00	8.00	7.00	8.00	7.00		
	Targeted Subgroup Average	6.60	6.20	7.60	6.00	7.00	6,40	2.75		
	Targeted Subgroups				_					
	American Indian/Alaska Native									
	Pacific Islander/Native Hawaiian									
	Black/African American	9.00	8.00	10.00	7.00		5.00			
	Hispanic	8.00	7.00	9.00	7.00	8.00	7.00	3.00		
	English Language Learners (ELLs)	3.00	6.00	4.00	4.00			1.00	To be phased-in	
	Former ELL						7.00			
	Students with Disabilities	5.00	3.00	6.00	5.00	7.00	5.00	3.00		
	Free and Reduced Price Lunch	8.00	7.00	9.00	7.00	6.00	8.00	4.00		
	Non-Targeted Subgroups									
	Asian	8.00	9.00	9.00	8.00	6.00	8.00	9.00		
	White	10.00	9.00	10.00	9.00	7.00	8.00	8.00		
	Two or More	10.00	7.00	10.00	9.00	5.00	8.00			

#### Washington State Board of Education

## Waiver/AYP Comparison

	Waiver	ΑΥΡ
Methodology	P/F lists determined by SBE Achievement Index but with a 40% proficiency / 60% graduation rate floor. Ratings based on 3-year reading and	AYP determined by percentage of students, and sub-groups of students, meeting reading/math target. Ratings based on two year's test results to move into Step 1 and then one year to
	math scores.	move into next steps.
Timelines	Identify in winter/spring for summer implementation.	Identify in August for fall implementation.
	EXAMPLE: Test results from 2011, 2012, 2013 aggregated with identification in winter/spring of 2014 for 2014- 15 implementation.	EXAMPLE: Test results from 2014 used to determine AYP status for 2014-15.
Support	Federal and state dollars, plus coaching	Technical assistance

## **Questions?**



### **Contact information**

Dr. Gil Mendoza Deputy Superintendent K-12 Education Office of Superintendent of Public Instruction (360) 725-6343 gil.mendoza@k12.wa.us

> Ben Rarick Executive Director State Board of Education (360) 725-6027 <u>ben.rarick@k12.wa.us</u>