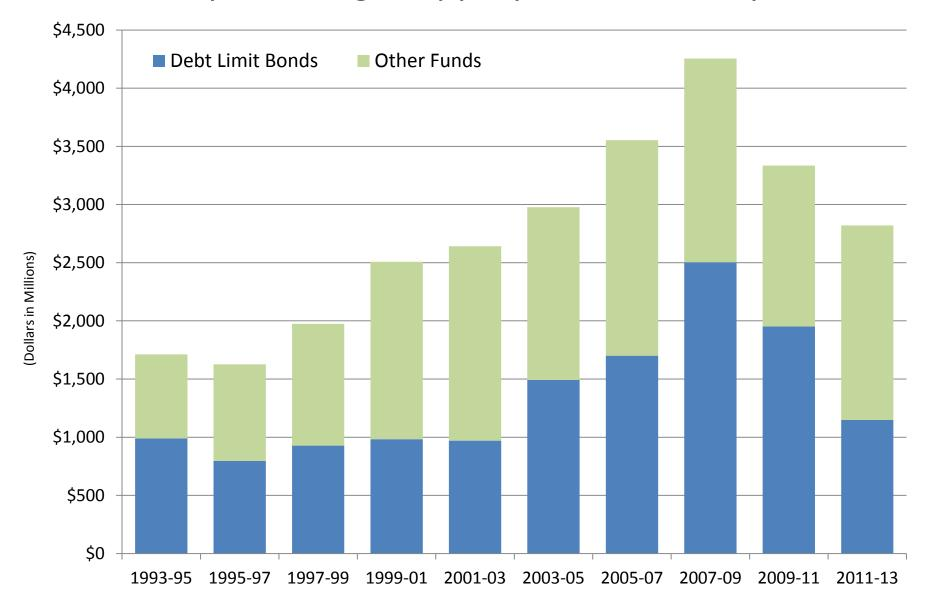
# Overview of State Financing of Public Infrastructure

Meg VanSchoorl and Susan Howson
Office of Program Research
November 17, 2011

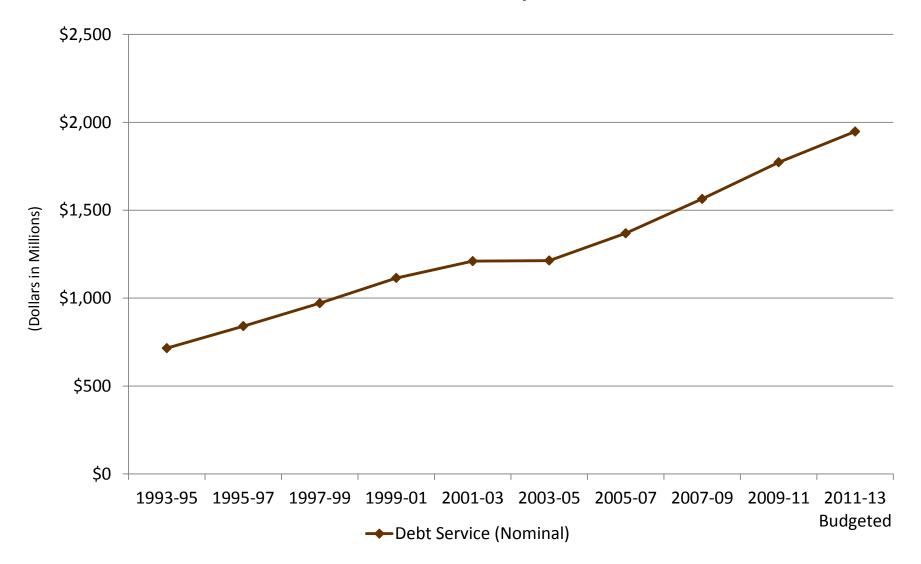
### The Capital Budget appropriates money for the construction and renovation of:

- State owned land and buildings (higher education, prisons, juvenile rehabilitation, mental health facilities, office space, other)
- Parks and recreation facilities, wildlife habitat conservation and open space projects
- Public school buildings
- Local government infrastructure improvements
- Wastewater and toxic waste cleanup facilities
- Low-income housing
- State and local museums and cultural facilities

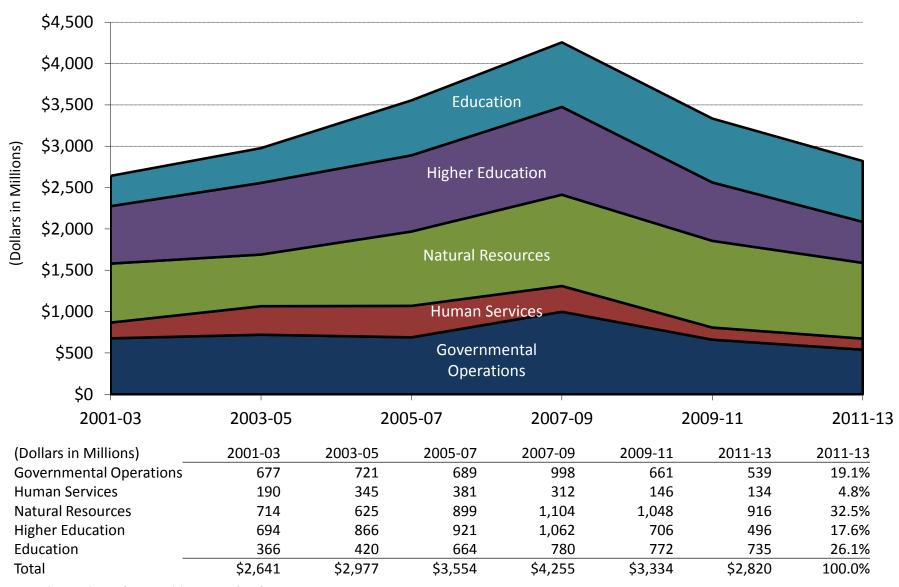
#### **Capital Budget Appropriation History**



#### State General Fund Debt Service Expenditures



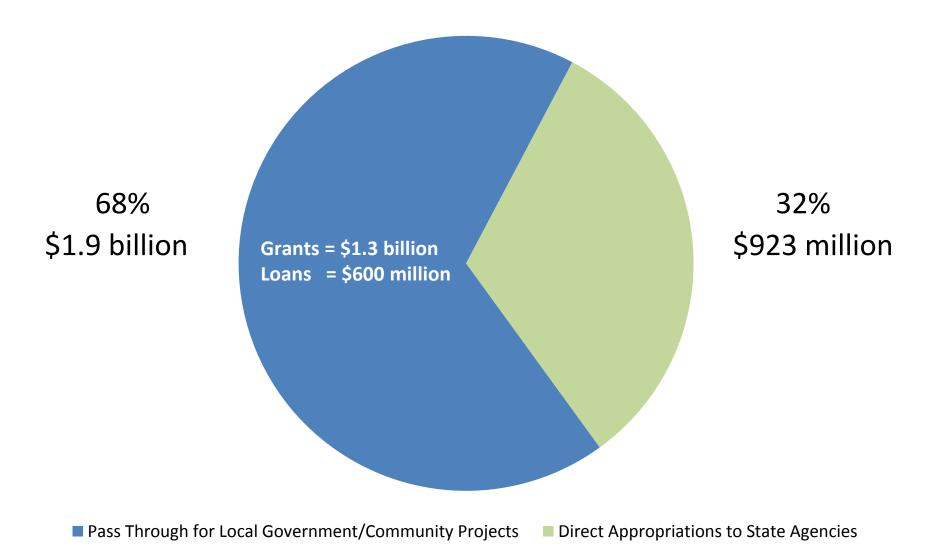
### Capital Budget Functional Area History Total Appropriations



### Selected State Capital Facility and Infrastructure Needs

- Office of the Superintendent of Public Instruction 2011-21 Plan: Estimates \$5.7 billion of need in school construction assistance, skills centers, small repairs and energy efficiency projects
- Department of Corrections 2011-21: Estimates between \$1.3 billion to \$2 billion in needs including programmatic projects, major renovations, minor works and backlog.
- Department of Ecology 2008-2028 Clean Watersheds Needs Survey (to be updated in 2012): Estimates \$5.3 billion in wastewater and storm water projects.
- Department of Commerce Housing Trust Fund Program: Estimates \$100 million/year in unmet need on historical application cycles in which requests exceeded resources by about \$100 million per year.

Two-thirds of the 2011-13 Capital Budget supports local government, public school, and community projects.



## Housing Trust Fund Department of Commerce

Purpose: Construct, acquire, rehabilitate low-income multi-family and single-family housing. Set-asides by the Legislature for specific populations such as farm workers, people with special needs, homeless families with children, homeless veterans. 72% of households served are very low income (under 30% of area median income).

Loans and grants to: Local governments, housing authorities, non-profit organizations, federally recognized Indian tribes (approximately 71% of funding is in loans).

Typical loan terms: 40 years; 1% rate. Leverage: \$1:\$5

**2011-13 appropriation and source:** \$50 million, State Taxable Bonds.

Initiated: 1989 Current loan portfolio: \$850 million

#### Water Pollution Control State Revolving Fund Department of Ecology

Purpose: Plan, design, acquire and construct water pollution control facilities and nonpoint source pollution control activities.

Loans to: counties, cities, special purpose districts, federally recognized Indian tribes, conservation districts.

**Typical loan terms:** Up to 20 years. Interest rate is based on average market rate for tax-exempt municipal bonds and on repayment period. Up to 5 years: 1.3%, 5-20 years, 2.6%. Hardship interest rates, extended terms, forgivable principal also offered in certain circumstances.

**2011-13 appropriation and sources:** \$184 million. State Revolving Account (loan repayments), Federal Revolving Account (EPA capitalization grant), State Match (Public Works Assistance Account).

Initiated: 1987 Current loan portfolio: \$1 billion.

### Public Works Assistance Account Public Works Board/Commerce

**Purpose:** Repair, replace, rehabilitate, reconstruct, improve eligible public works systems to meet current standards for existing users. Eligible systems are: sanitary sewer, domestic water, bridge, storm sewer, solid waste/recycling, roads, streets, bridges.

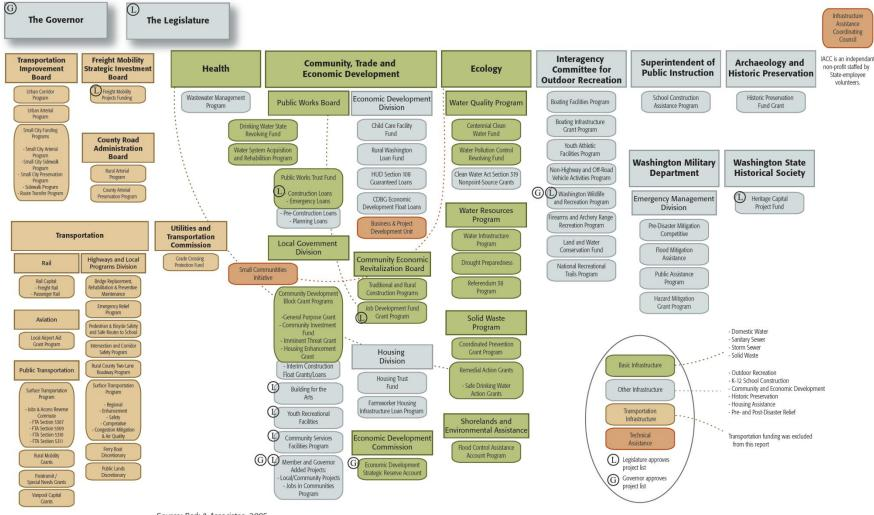
Loans to: Counties, cities, towns, special purpose districts. Ports and school districts are ineligible.

Typical loan terms: 0 – 2%, depending on "distress" status and match

**2011-13 appropriation and sources:** \$324.6 million. Public Works Assistance Account (loan repayments, and revenues from the real estate excise tax, solid waste collection tax, public utilities tax).

Initiated: 1985 Current loan portfolio: \$2.3 billion

Exhibit 5
Basic Infrastructure Programs: A System of Programs Assembled Incrementally Over 30 Years



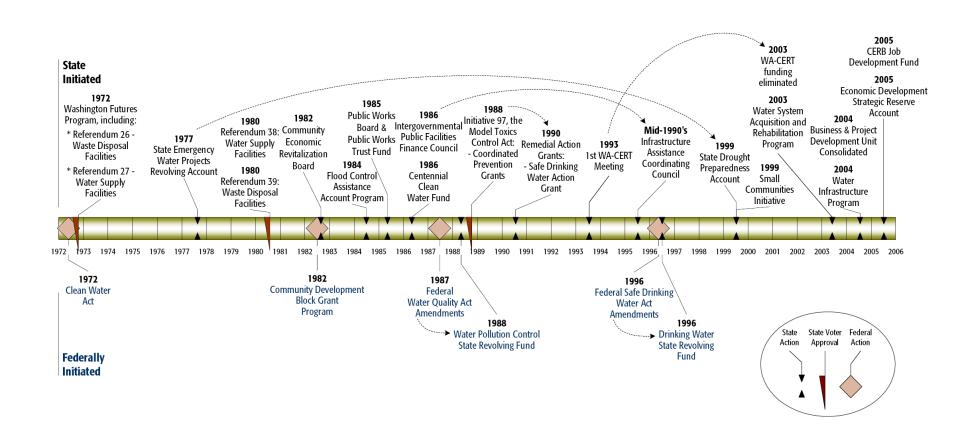
Source: Berk & Associates, 2005

State of Washington Office of Financial Management Inventory and Evaluation of the State's Public Infrastructure Programs and Funds

#### Timeline of Program Creation

#### Exhibit 5

Basic Infrastructure Programs: A System of Programs Assembled Incrementally Over 30 Years
Timeline of Program Creation: 1972 - 2006



For further questions, please contact us:

Meg VanSchoorl, 360-786-7105 Meg.VanSchoorl@leg.wa.gov

Susan Howson, 360-786-7142
<a href="mailto:Susan.Howson@leg.wa.gov">Susan.Howson@leg.wa.gov</a>

House Office of Program Research Capital Budget Committee