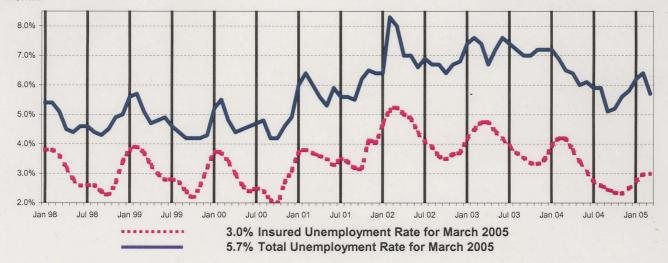
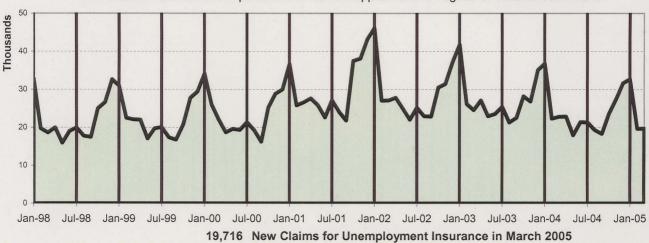
Total Unemployment Rate: An estimate of the percent of workers in Washington's civilian labor force who are unemployed and seeking work. This number is not Seasonally Adjusted.

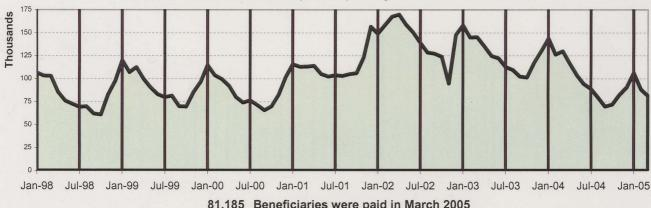
Insured Unemployment Rate: The percent of workers covered by unemployment insurance who are claiming benefits each month.



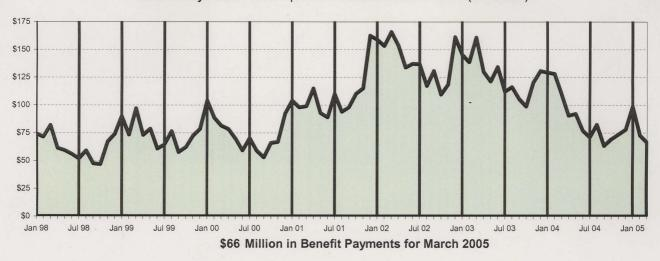
New Claims: The number of persons who file new applications for regular UI benefits each month.



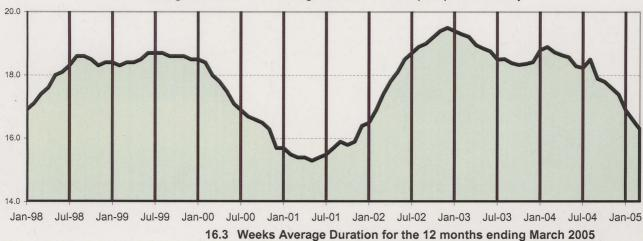
Beneficiaries: The number of persons paid regular UI benefits each month.



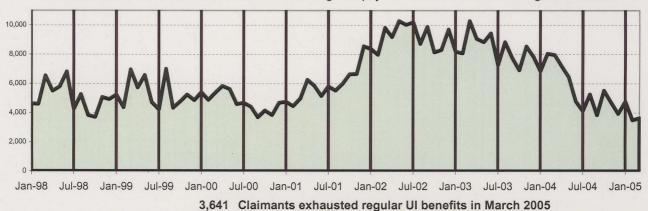
Benefit Payments: Dollars paid to beneficiaries each month (in millions).



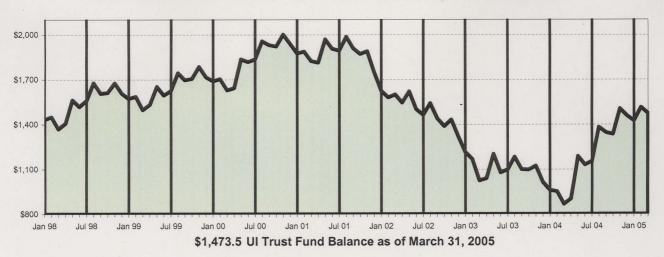
Average Duration: The average number of weeks paid per beneficiary.



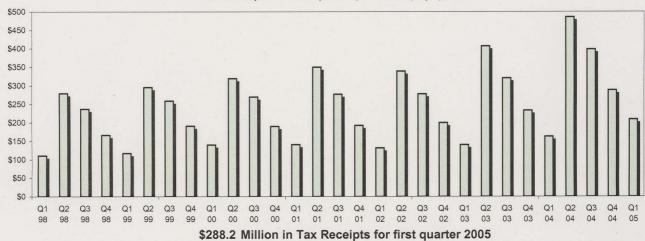
Exhaustions: The number of beneficiaries receiving final payments which exhaust their regular benefits.



Trust Fund Balance: Dollars (in thousands), available for the payment of UI Benefits.



Tax Receipts: Tax deposits (in millions) by quarter.



Covered Employers: The number of employers with one or more employees covered under Unemployment Insurance.

