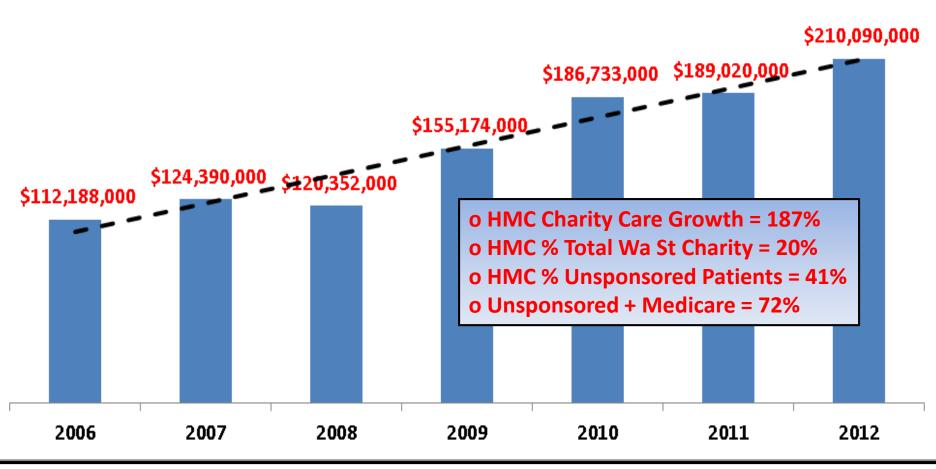
HEALTH CARE REFORM HARBORVIEW MEDICAL CENTER LOOKING BACK AND

THINKING ABOUT THE ROAD AHEAD

HARBORVIEW MEDICAL CENTER Pre ACA Charity Care Trend FY2006-2012

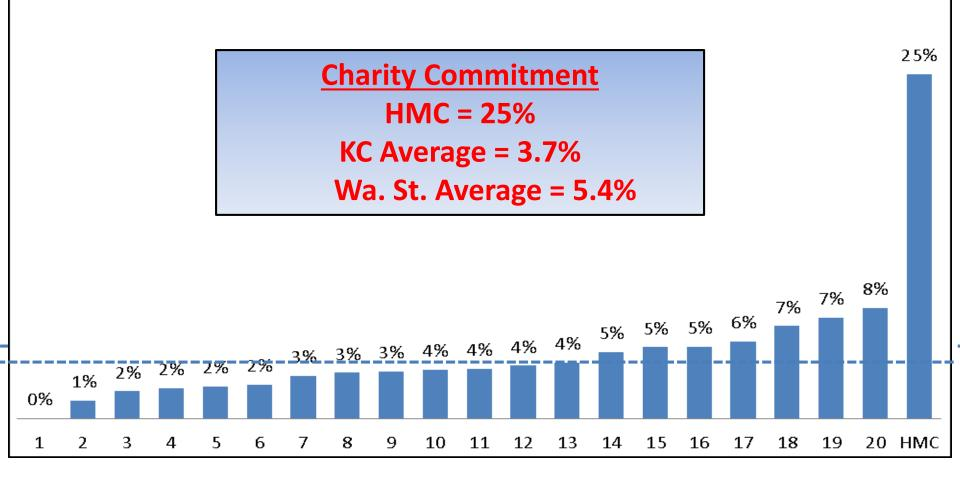


Source: DOH CHARITY CARE IN WASHINGTON HOSPITALS

HARBORVIEW MEDICAL CENTER

King County Hospitals In SFY2012

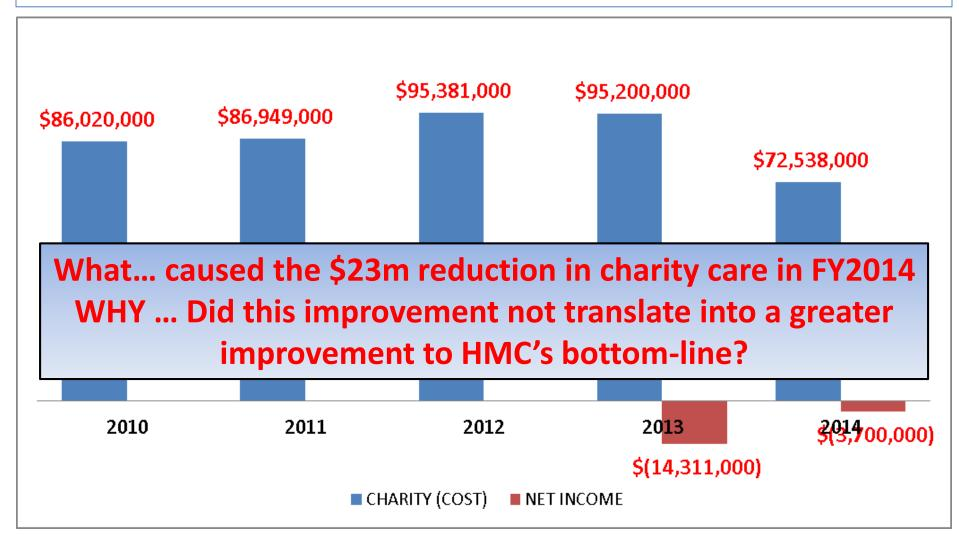
(Charity Care % Adjusted Revenue)



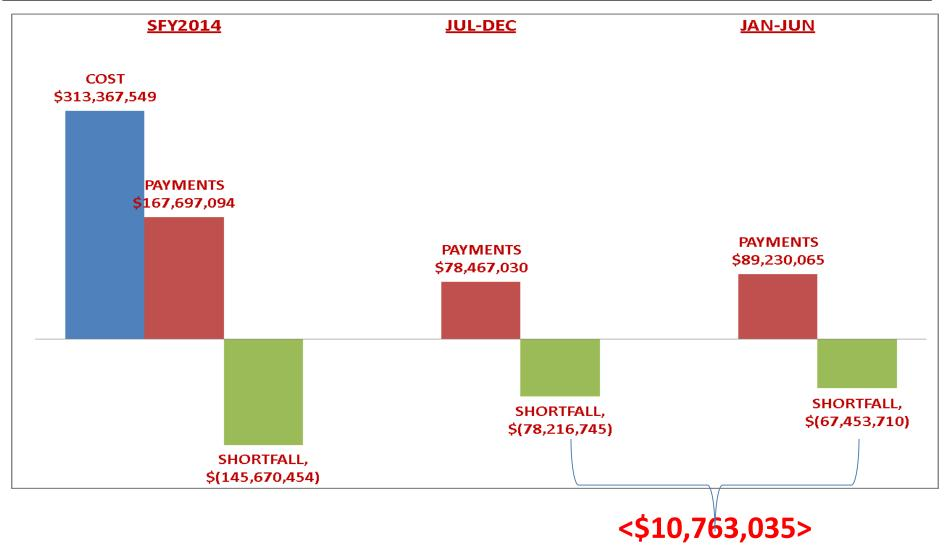
Source: DOH 2012 CHARITY CARE IN WASHINGTON HOSPITALS

Adjusted Revenue: Removes Medicare and Medicaid charges from total patient care revenues allowing a more meaningful comparison of charity commitment across hospitals.

HARBORVIEW MEDICAL CENTER Post ACA Charity Care Cost Trend



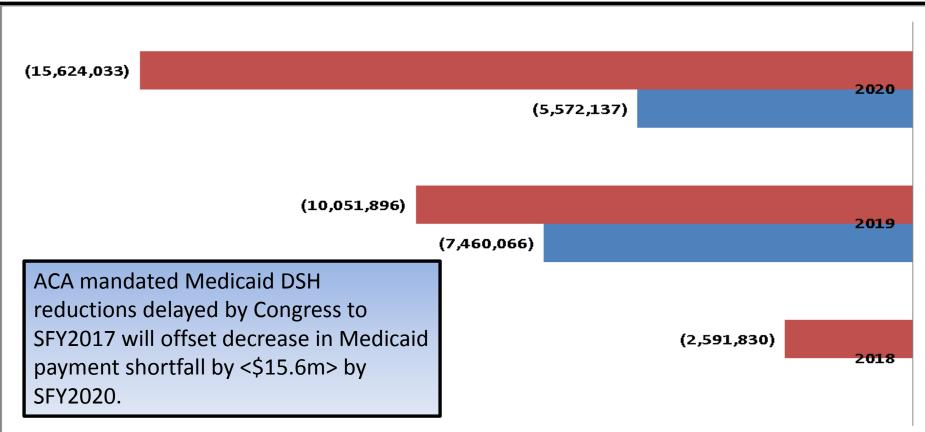
HARBORVIEW MEDICAL CENTER FY2014 IMPACT OF ACA IMPLEMENTATION ON MEDICAID & SELF PAY SHORTFALL



HARBORVIEW MEDICAL CENTER FY2014 IMPACT OF ACA MEDICARE OFFSETS

(6,546,35	56)			2015		
		(3,5	551,709) (2,425,4	477)	2014	
	ACA offset cost of Medicaid & HBE coverage expansion through front loaded reductions in Medicare payments.				(1,126,232) 2013 (482,671)	
o 2014 increased Medicare shortfall & decreased HMC net revenues by <\$2.4m>				t	(643,561) 2012 (375,411)	
o Through 2015 Medicare ACA payoffs will have reduced payments to HMC by <\$6.5m>. (268,150)						
	2011	2012	2013	2014	2015	
		(643,561)	(1,126,232)	(3,551,709)	(6,546,356)	
CY CHANGE	(268,150)	(375,411)	(482,671)	(2,425,477)	(2,994,647)	

HARBORVIEW MEDICAL CENTER FY2014 IMPACT OF ACA MEDICAID DSH OFFSETS



 2018	2019	2020
(2,591,830)	(10,051,896)	(15,624,033)
	(7,460,066)	(5,572,137)

HARBORVIEW MEDICAL CENTER FY2014 IMPACTS RELATED TO ACA & OTHER CURRENT TRENDS

	ACA IMPA	ACA IMPACT ON HMC PAYOR MIX			Impact or
	PRE	POST	CHANGE	RECOVERY	2% Shift
MEDICAID	28%	37%	9%	37%	
HBE	0%	1%	1%	69%	TBD
SELF PAY	13%	3%	-10%	37%	

Early data indicates:

o 10% shift from unsponsored to Medicaid & HBE plans

o Net impact on cost recovery is unclear at this point. Arrangements with HBE based in part on Medicare rates. We are seeing a shift from commercial as well as BHP & Self Pay.

MEDICARE	29%	31%	2%	69%	
COMMERCIAL	30%	28%	-2%	144%	<\$2.7M>

o <u>Crowd Out Effect</u> – HMC is dependent on Commercial volumes to offset government program payment shortfalls. Increasing demand from newly insured low income population and on-going decrease in Commercial coverage as population ages into Medicare coverage, could result in crowding out of higher paying patients required to maintain financial viability.

HARBORVIEW MEDICAL CENTER FY2014 IMPACTS RELATED TO ACA & OTHER CURRENT TRENDS

ADDITIONAL TRENDS AND CONCERNS:

- ER utilization is down? But still earlier days. Utilization could peak again if community access especially for primary care fails to expand to meet new demand.
- Contrary to earlier assumptions the health status of newly insured population presenting at UWMedicine sites is significantly less than current Medicaid and other covered populations
 - Specialty service visits are increasing
 - o Impact on quality scores and future competitiveness?